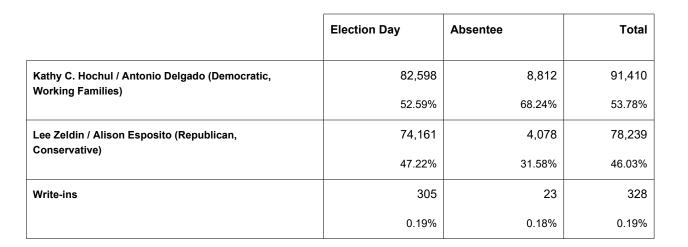
CONTEST RESULTS

2022 General Election Governor and Lieutenant Governor - Vote for one Onondaga County





CONTEST RESULTS 2022 General Election Comptroller - Vote for one Onondaga County

| | Election Day | Absentee | Total |
|---|--------------|----------|--------|
| Thomas P. DiNapoli (Democratic, Working | 88,583 | 9,016 | 97,599 |
| Families) | 57.16% | 70.76% | 58.20% |
| Paul Rodriguez (Republican, Conservative) | 66,325 | 3,723 | 70,048 |
| | 42.80% | 29.22% | 41.77% |
| Write-ins | 60 | 2 | 62 |
| | 0.04% | 0.02% | 0.04% |



CONTEST RESULTS 2022 General Election Attorney General - Vote for one Onondaga County



| | Election Day | Absentee | Total |
|---|--------------|----------|--------|
| Letitia A. James (Democratic, Working Families) | 83,077 | 8,702 | 91,779 |
| | 53.56% | 67.97% | 54.66% |
| Michael Henry (Republican, Conservative) | 71,973 | 4,100 | 76,073 |
| | 46.40% | 32.03% | 45.30% |
| Write-ins | 63 | 0 | 63 |
| | 0.04% | 0.00% | 0.04% |

CONTEST RESULTS 2022 General Election United States Senator - Vote for one Onondaga County



| | Election Day | Absentee | Total |
|---|--------------|----------|--------|
| Charles E. Schumer (Democratic, Working | 89,782 | 9,425 | 99,207 |
| Families) | 57.43% | 71.15% | 58.51% |
| Joe Pinion (Republican, Conservative) | 65,645 | 3,729 | 69,374 |
| | 41.99% | 28.15% | 40.91% |
| Diane Sare (LaRouche) | 806 | 84 | 890 |
| | 0.52% | 0.63% | 0.52% |
| Write-ins | 88 | 8 | 96 |
| | 0.06% | 0.06% | 0.06% |

CONTEST RESULTS

2022 General Election State Supreme Court Justice - 5th Judicial District - Vote for four Onondaga County



| | Election Day | Absentee | Total |
|--|--------------|----------|--------|
| David Murad (Democratic) | 78,063 | 8,284 | 86,347 |
| | 13.58% | 17.45% | 13.88% |
| Christina Cagnina (Democratic) | 74,495 | 7,859 | 82,354 |
| | 12.96% | 16.55% | 13.24% |
| Charles A. Keller (Democratic) | 71,333 | 7,481 | 78,814 |
| | 12.41% | 15.76% | 12.67% |
| John W. Dillon (Democratic) | 72,631 | 7,613 | 80,244 |
| | 12.64% | 16.03% | 12.90% |
| Kevin P. Kuehner (Republican, Conservative) | 71,857 | 4,093 | 75,950 |
| | 12.50% | 8.62% | 12.21% |
| Julie Grow Denton (Republican, Conservative) | 72,131 | 4,283 | 76,414 |
| | 12.55% | 9.02% | 12.28% |
| Mark Rose (Republican, Conservative) | 68,895 | 4,058 | 72,953 |
| | 11.99% | 8.55% | 11.73% |
| William F. Ramseier (Republican, Conservative) | 65,209 | 3,801 | 69,010 |
| | 11.35% | 8.01% | 11.09% |
| Write-ins | 98 | 7 | 105 |
| | 0.02% | 0.01% | 0.02% |

CONTEST RESULTS

2022 General Election Representative in Congress - 22nd District - Vote for one Onondaga County



| | Election Day | Absentee | Total |
|--|--------------|----------|--------|
| Francis Conole (Democratic) | 85,218 | 9,049 | 94,267 |
| | 54.87% | 69.07% | 55.97% |
| Brandon M. Williams (Republican, Conservative) | 70,011 | 4,044 | 74,055 |
| | 45.08% | 30.87% | 43.97% |
| Write-ins | 81 | 9 | 90 |
| | 0.05% | 0.07% | 0.05% |

CONTEST RESULTS 2022 General Election State Senator - 48th District - Vote for one Onondaga County



| | Election Day | Absentee | Total |
|---|--------------|----------|--------|
| Rachel May (Democratic, Working Families) | 36,780 | 3,935 | 40,715 |
| | 53.66% | 68.36% | 54.80% |
| Julie Abbott (Republican) | 27,236 | 1,562 | 28,798 |
| | 39.74% | 27.14% | 38.76% |
| Justin M. Coretti (Conservative) | 4,495 | 257 | 4,752 |
| | 6.56% | 4.46% | 6.40% |
| Write-ins | 32 | 2 | 34 |
| | 0.05% | 0.03% | 0.05% |

CONTEST RESULTS 2022 General Election State Senator - 50th District - Vote for one Onondaga County



| | Election Day | Absentee | Total |
|--|--------------|----------|--------|
| John W. Mannion (Democratic, Working Families) | 46,125 | 4,610 | 50,735 |
| | 53.29% | 66.43% | 54.26% |
| Rebecca Shiroff (Republican, Conservative) | 40,410 | 2,329 | 42,739 |
| | 46.69% | 33.56% | 45.71% |
| Write-ins | 22 | 1 | 23 |
| | 0.03% | 0.01% | 0.02% |

CONTEST RESULTS

2022 General Election Member of Assembly - 126th District - Vote for one Onondaga County



| | Election Day | Absentee | Total |
|---|--------------|----------|--------|
| Bruce MacBain (Democratic) | 16,338 | 1,516 | 17,854 |
| | 42.17% | 54.69% | 43.01% |
| John Lemondes, Jr. (Republican, Conservative) | 22,389 | 1,254 | 23,643 |
| | 57.79% | 45.24% | 56.95% |
| Write-ins | 13 | 2 | 15 |
| | 0.03% | 0.07% | 0.04% |

CONTEST RESULTS

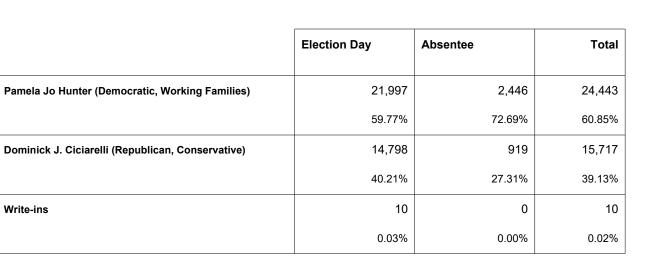
2022 General Election Member of Assembly - 127th District - Vote for one Onondaga County



| | Election Day | Absentee | Total |
|--|--------------|----------|--------|
| Albert A. Stirpe, Jr. (Democratic, Working Families) | 26,610 | 2,531 | 29,141 |
| | 54.60% | 67.96% | 55.55% |
| Karen Ayoub (Republican, Conservative) | 22,108 | 1,193 | 23,301 |
| | 45.36% | 32.04% | 44.42% |
| Write-ins | 18 | 0 | 18 |
| | 0.04% | 0.00% | 0.03% |

CONTEST RESULTS

2022 General Election Member of Assembly - 128th District - Vote for one Onondaga County





CONTEST RESULTS

2022 General Election Member of Assembly - 129th District - Vote for one Onondaga County



| | Election Day | Absentee | Total |
|------------------------------------|--------------|----------|--------|
| William B. Magnarelli (Democratic) | 21,801 | 2,342 | 24,143 |
| | 99.05% | 98.94% | 99.04% |
| Write-ins | 210 | 25 | 235 |
| | 0.95% | 1.06% | 0.96% |

CONTEST RESULTS 2022 General Election Sheriff - Vote for one Onondaga County



| | Election Day | Absentee | Total |
|--|--------------|----------|--------|
| Tobias Shelley (Democratic) | 76,826 | 8,044 | 84,870 |
| | 49.96% | 64.04% | 51.03% |
| Esteban M. Gonzalez (Republican, Conservative) | 76,831 | 4,514 | 81,345 |
| | 49.97% | 35.94% | 48.91% |
| Write-ins | 112 | 3 | 115 |
| | 0.07% | 0.02% | 0.07% |

CONTEST RESULTS 2022 General Election County Court Judge - Vote for two Onondaga County



| | Election Day | Absentee | Total |
|--|--------------|----------|--------|
| Ted Limpert (Democratic, Working Families) | 78,141 | 8,260 | 86,401 |
| | 26.52% | 33.97% | 27.09% |
| Annaleigh Porter (Democratic, Working Families) | 69,085 | 7,468 | 76,553 |
| | 23.45% | 30.71% | 24.00% |
| Jeffrey J. Schiano (Republican, Conservative) | 71,273 | 4,133 | 75,406 |
| | 24.19% | 17.00% | 23.64% |
| Melinda H. McGunnigle (Republican, Conservative) | 76,090 | 4,455 | 80,545 |
| | 25.82% | 18.32% | 25.25% |
| Write-ins | 63 | 1 | 64 |
| | 0.02% | 0.00% | 0.02% |

CONTEST RESULTS 2022 General Election Family Court Judge - Vote for one Onondaga County



| | Election Day | Absentee | Total |
|--|--------------|----------|--------|
| Julie A. Cecile (Democratic, Working Families) | 85,576 | 8,800 | 94,376 |
| | 55.69% | 69.53% | 56.74% |
| Jim Corl, Jr. (Republican, Conservative) | 68,050 | 3,855 | 71,905 |
| | 44.28% | 30.46% | 43.23% |
| Write-ins | 43 | 1 | 44 |
| | 0.03% | 0.01% | 0.03% |

CONTEST RESULTS

2022 General Election City of Syracuse - Councilor - 5th District - To Fill Vacancy - Vote for one Onondaga County



| | Election Day | Absentee | Total |
|--|--------------|----------|--------|
| Jimmy Monto (Democratic) | 4,826 | 591 | 5,417 |
| | 73.43% | 83.71% | 74.43% |
| Woodruff L. Carroll (Republican, Conservative) | 1,720 | 112 | 1,832 |
| | 26.17% | 15.86% | 25.17% |
| Write-ins | 26 | 3 | 29 |
| | 0.40% | 0.42% | 0.40% |

CONTEST RESULTS 2022 General Election Town of Cicero - Town Justice - Vote for one Onondaga County



| | Election Day | Absentee | Total |
|--|--------------|----------|--------|
| Douglas M. Demarche, Jr. (Republican, Conservative) | 9,614 | 565 | 10,179 |
| Conservative) | 99.07% | 97.41% | 98.98% |
| Write-ins | 90 | 15 | 105 |
| | 0.93% | 2.59% | 1.02% |

CONTEST RESULTS

2022 General Election Town of Dewitt - Town Councilor - To Fill Vacancy - Vote for one Onondaga County



| | Election Day | Absentee | Total |
|----------------------------------|--------------|----------|--------|
| Jack Dooling (Democratic) | 5,519 | 667 | 6,186 |
| | 60.70% | 73.22% | 61.84% |
| Dennis J. Nave, Jr. (Republican) | 3,561 | 243 | 3,804 |
| | 39.16% | 26.67% | 38.02% |
| Write-ins | 13 | 1 | 14 |
| | 0.14% | 0.11% | 0.14% |

CONTEST RESULTS 2022 General Election Town of Elbridge - Town Justice - Vote for one



Onondaga County

| | Election Day | Absentee | Total |
|--|--------------|----------|--------|
| George L. Betts (Republican, Conservative) | 1,680 | 108 | 1,788 |
| | 99.17% | 99.08% | 99.17% |
| Write-ins | 14 | 1 | 15 |
| | 0.83% | 0.92% | 0.83% |

CONTEST RESULTS

2022 General Election Town of Manlius - Town Councilor - To Fill Vacancy - Vote for one Onondaga County



| | Election Day | Absentee | Total |
|--|--------------|----------|--------|
| Alissa Italiano (Democratic, Working Families) | 7,843 | 861 | 8,704 |
| | 53.79% | 66.18% | 54.81% |
| David M. Barnwell (Republican, Conservative) | 6,736 | 440 | 7,176 |
| | 46.20% | 33.82% | 45.19% |
| Write-ins | 1 | 0 | 1 |
| | 0.01% | 0.00% | 0.01% |

CONTEST RESULTS

2022 General Election Town of Onondaga - Town Councilor- To Fill Vacancy - Vote for one Onondaga County



| | Election Day | Absentee | Total |
|--|--------------|----------|--------|
| Ryan Suser (Democratic, Working Families) | 4,133 | 373 | 4,506 |
| | 45.11% | 55.59% | 45.82% |
| John W. Wheatley, Jr. (Republican, Conservative) | 5,026 | 298 | 5,324 |
| | 54.85% | 44.41% | 54.14% |
| Write-ins | 4 | 0 | 4 |
| | 0.04% | 0.00% | 0.04% |

CONTEST RESULTS 2022 General Election Town of Pompey - Town Justice - Vote for one Onondaga County



| | Election Day | Absentee | Total |
|--------------------------------|--------------|----------|--------|
| Benjamin C. Rabin (Democratic) | 1,565 | 133 | 1,698 |
| | 48.65% | 52.36% | 48.92% |
| Trent R. Amond (Republican) | 1,652 | 121 | 1,773 |
| | 51.35% | 47.64% | 51.08% |
| Write-ins | 0 | 0 | 0 |
| | 0.00% | 0.00% | 0.00% |

CONTEST RESULTS

2022 General Election Town of Pompey - Town Councilor - To Fill Vacancy - Vote for one Onondaga County



| | Election Day | Absentee | Total |
|---------------------------------|--------------|----------|--------|
| Diana Carpenter (Democratic) | 1,694 | 158 | 1,852 |
| | 61.18% | 68.40% | 61.73% |
| David F. Angello (Pompey First) | 1,072 | 73 | 1,145 |
| | 38.71% | 31.60% | 38.17% |
| Write-ins | 3 | 0 | 3 |
| | 0.11% | 0.00% | 0.10% |

CONTEST RESULTS

2022 General Election Town of Pompey - Highway Superintendent - To Fill Vacancy - Vote for one Onondaga County



| | Election Day | Absentee | Total |
|------------------------------------|--------------|----------|--------|
| Bruce Way (Democratic, Republican) | 3,108 | 241 | 3,349 |
| | 99.78% | 99.18% | 99.73% |
| Write-ins | 7 | 2 | 9 |
| | 0.22% | 0.82% | 0.27% |

CONTEST RESULTS

2022 General Election Town of Van Buren - Town Councilor - To Fill Vacancy - Vote for one Onondaga County



| | Election Day | Absentee | Total |
|---|--------------|----------|--------|
| Jennifer R. Sullivan (Republican, Conservative) | 3,955 | 218 | 4,173 |
| | 99.02% | 98.20% | 98.98% |
| Write-ins | 39 | 4 | 43 |
| | 0.98% | 1.80% | 1.02% |

CONTEST RESULTS

2022 General Election Village of Camillus - Trustee - To Fill Vacancy - Vote for one Onondaga County



| | Election Day | Absentee | Total |
|------------------------------|--------------|----------|--------|
| Cheryl Hutchins (Party Name) | 177 | 16 | 193 |
| | 94.65% | 94.12% | 94.61% |
| Write-ins | 10 | 1 | 11 |
| | 5.35% | 5.88% | 5.39% |

CONTEST RESULTS 2022 General Election Village of Elbridge - Trustee - Vote for two Onondaga County



| | Election Day | Absentee | Total |
|-------------------------------|--------------|----------|--------|
| Stephanie A. Harris (Citizen) | 210 | 7 | 217 |
| | 95.89% | 77.78% | 95.18% |
| Write-ins | 9 | 2 | 11 |
| | 4.11% | 22.22% | 4.82% |

CONTEST RESULTS 2022 General Election Village of Tully - Trustee - Vote for two Onondaga County



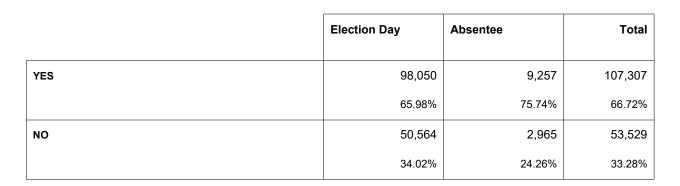
| | Election Day | Absentee | Total |
|--------------------------------|--------------|----------|--------|
| Kathryn A. Vernay (Democratic) | 233 | 16 | 249 |
| | 53.08% | 55.17% | 53.21% |
| Daniel Ray (Democratic) | 184 | 13 | 197 |
| | 41.91% | 44.83% | 42.09% |
| Write-ins | 22 | 0 | 22 |
| | 5.01% | 0.00% | 4.70% |

CONTEST RESULTS

2022 General Election

Proposal Number One, A Proposition - Clean water, clean air and green jobs environmental bond act of 2022

Onondaga County

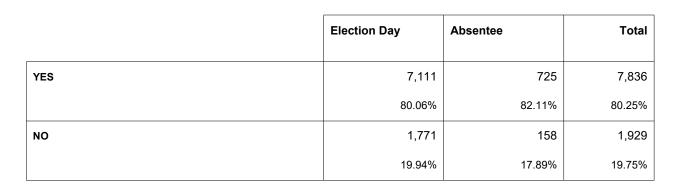




CONTEST RESULTS

2022 General Election

Town of Dewitt - Proposition One - Town Clerk term from two years to four years Onondaga County





CONTEST RESULTS

2022 General Election

Town of Dewitt - Proposition Two - Highway Superintendent term from two years to four years Onondaga County

